MILLARD PUBLIC SCHOOLS SCHOOL DISTRICT NO. 17 NOTICE OF MEETING Notice is hereby given of a Board of Education meeting of School District No. 17, in the County of Douglas, which will be held as 6:30 p.m. on Monday, September 10, 2018 at 5606 South 147th Street, Omaha, Nebraska. Agenda for such meeting, kept continuously office of the Superintendent at 5606 South 147th Street, Omaha, Nebraska.	THE DAILY RECORD OF OMAHA LYNDA K. HENNINGSEN, Publisher PROOF OF PUBLICATION UNITED STATES OF AMERICA, The State of Nebraska, District of Nebraska, County of Douglas, City of Omaha,
9-7-18	J. BOYD
	being duly sworn, deposes and says that she is
	LEGAL EDITOR
	published daily in the English language, having a bona fide paid circulation in Douglas County in excess of 300 copies, printed in Omaha, in said County of Douglas, for more than fifty-two weeks last past; that the printed notice hereto attached was published in THE DAILY RECORD, of Omaha, on September 7, 2018
	That said Newspaper during that time was regularly published and in general circulation in the County of Douglas, and State of Nebraska. GENERAL NOTARY - State of Nebraska ELLEN FREEMAN My Comm. Exp. December 14, 2021 Subscribed in my presence and sworn to before

COMMITTEE OF THE WHOLE MEETING SIGN IN

September 10, 2018

NAME:

<u>REPRESENTING</u>:

Pel. Schite

BOARD OF EDUCATION MILLARD PUBLIC SCHOOLS OMAHA, NEBRASKA

COMMITTEE OF THE WHOLE SEPTEMBER 10, 2018 6:00 P.M.

DON STROH ADMINISTRATION CENTER 5606 SOUTH 147TH STREET

AGENDA

A. Call to Order

The Public Meeting Act is posted on the wall and available for public inspection.

B. **Public Comments on agenda items -** This is the proper time for public questions and comments on agenda items only. <u>Please make sure a request form is given to the Board Vice-President before the meeting begins.</u>

C. Agenda Topics

- a. <u>MAP</u>
- b. Language Arts Adoptions
- c. <u>Summer Projects</u>
- D. <u>Public Comments</u> This is the proper time for public questions and comments on any topic. <u>Please make sure a</u> request form is given to the Board Vice President before the meeting begins.

Measures of Academic Progress (MAP) by NWEA

Board of Education Committee Meeting September 10, 2018

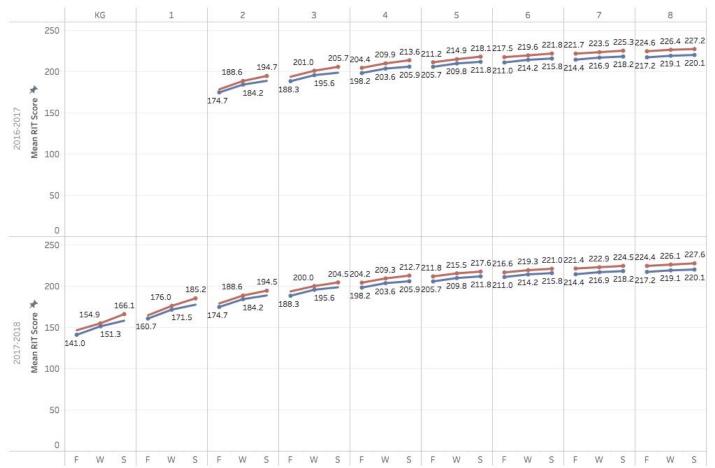
MAP BY NWEA - READING

Median Percentile in Achievement Reading

		2016-2017			2017-2018		
Subject Grade	Fall	Winter	Spring	Fall	Winter	Spring	
Reading	KG				64	58	70
	1				63	63	72
2	2	63	65	68	63	68	68
	3	69	69	73	66	66	69
	4	69	69	73	69	69	71
	5	69	66	69	69	69	69
	6	70	68	69	68	66	69
5	7	71	70	72	71	68	70
	8	69	70	71	71	70	71

Mean RIT Score MPS vs. Norm Group Reading

2016-2017 & 2017-2018



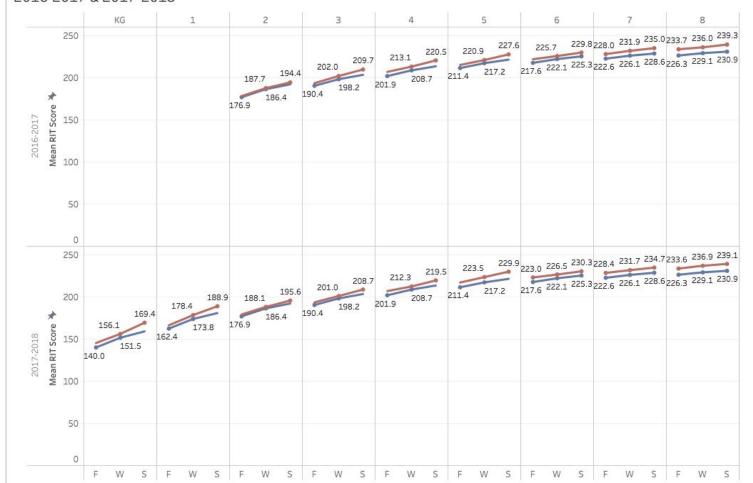
MAP BY NWEA - MATHEMATICS

Median Percentile in Achievement

Mathematics

			2016-2017		2017-2018		Ř
Subject	Grade Level	Fall	Winter	Spring	Fall	Winter	Spring
Mathematics	KG				63	65	79
	1				64	63	73
	2	56	58	58	59	58	61
	3	61	67	71	61	61	68
	4	67	64	72	67	62	67
	5	62	62	68	67	67	70
	6	64	62	63	66	62	63
	7	65	66	66	65	63	64
	8	67	67	68	67	67	66

Mean RIT Score MPS vs. Norm Group Mathematics 2016-2017 & 2017-2018

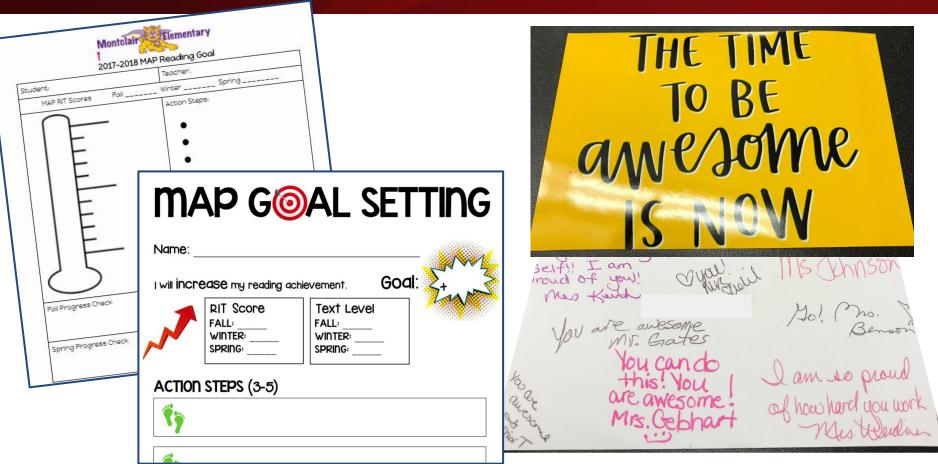


Year 2: Goal Setting with Students



#Proud2bMPS

Making Goal Setting Engaging



Growth Conversations with Students



Language Arts Implementation September 2018 **Committee Meeting**



Goal 3: Language Arts Implementation

- The superintendent will ensure appropriate implementation and roll-out of the District's new language arts standards and instructional materials.
- Implementation will include tier one instruction for all students as well as a review and revision of extension and reteaching activities.
- The superintendent will design, implement, and communicate staff development to support the roll-out of the new language arts standards and instructional material

How did we get here?

Phase I - 2016-2017

- Curriculum Planning Committee (CPC)
- Community Focus
 Group
- × Vendor Fair
- MPS Board of Education

Phase II - 2017-2018

- × Field Study
- × CPC reconvened
- × Community Review
- × MPS Board of Education - February
- × Course Guide Writing

Learners who experience **reading**, **writing**, **speaking**, **listening**, **and critical thinking** in an **engaging** and **rigorous** environment will be prepared for **college** and **career** opportunities and be **lifelong learners**.



Students will **experience** and **produce print** and **digital** materials in a setting that encourages **choice** and **empowerment**.

Language Arts Philosophy Statement

Nebraska's College and Career Ready Standards for English Language Arts

Define what is to be learned by the end of the school year

- Reading
- Writing
- Listening and speaking
- Multiple Literacies



What Do We Expect O_{5} Students to Learn?

Millard Public Schools Language Arts Framework

- Challenge students
- Think deeply
- Encourage innovation
- Require students to support their thinking with evidence from the text or other sources

What Do We Expect O_{G} Students to Learn?

Preschool: Creative Curriculum



Key Components:

- Vocabulary
- Language
- Phonological awareness
- Letters
- \circ Words
- Comprehension


K-5 Instructional Materials

- connections to College & Career Readiness Skills
- critical thinking
- engaging reading material
- complex texts
- close reading
- opportunities for discourse and writing about reading




6-12 Instructional Materials

- connections to College & Career Readiness Skills
- critical thinking
- engaging reading material
- complex texts
- close reading
- opportunities for discourse and writing about reading








English Language Arts 8


• Honors 8

• Hammer the Grammar



K-12: MPS Writing Units

- Aligned with the work to redesign our writing assessments
- Rewritten as part of course guide development
- Focus on modes to ensure students can write for the real-world when they leave us



Where are we going?

Phase II 9-12 Electives 2018-2019

- Course descriptions and frameworks
- × Materials selection
- × CPC reconvenes
- × Community Review
- × MPS Board of Education
- × Course Guide Writing

Phase III PreK-12 Required Courses 2018-2019

- × Complete creation of course assessments
- × Professional development
- × Monitor and adjust course guides
- × Reteaching and extension work

Professional Development Focus for 18-19

- Teacher materials available in spring 2018
- Program Materials Training Summer/Fall Workshop
- Curriculum Implementation
 - Standards and Skills Focuses
 - Close Reading, Complex Text, Etc
 - MPS Writing Units

Professional Development Focus for 19-20

Small Group Instruction/Guided Reading

 Understand and leverage key components of the Guided Reading framework

Responsive Teaching in Reading and Writing

 How do we analyze assessment data to know the strengths of our students and plan for effective instruction?

AWA Transition

How Will We Respond When They Don't Learn or Already Know?



Thank you!

Questions?

Millard Public Schools

Project Management

Board of Education Committee Meeting

September 10, 2018

Summer Projects 2019

Millard Public Schools

Project Management

District Facilities Current Summary Statistics

•Total number of facilities: <u>38</u> (not including portable classrooms)

•Average age of facilities: <u>35 years</u>

•Total gross floor plan all facilities: 3,575,363 square feet

•Total value of facilities: <u>\$562,421,995</u> (land values & contents excluded)

Millard Public Schools

Project Management

Facility Values / Capital Spending

•Per 2017 HAKCO schedule, current replacement value of all District facilities (land values excluded) is **\$562,421,995**

•The school facility management industry recommends annual capital spending at 1-2% of replacement value/year (\$5.6- \$11.2 mil)

•The 15-year average (2004 through 2018) of capital project spend is about \$3.5 mil/yr. This all-in number includes soft costs and contingency.

Millard Public Schools

Project Management

MPS Roof Statistics

Magnitude of Existing Roofs

3,051,549 sq. ft. = 67.8 football fields or 70.1 acres

Required to achieve 20 year roof replacements:

- 152,577 sq. ft./year re-roofed
- \$ 2.4 million/year budgeted (\$16/SF all-in)

Buildings with major roof areas beyond 20 years:

- 11 Elementary
- 4 Middle (AMS, CMS, KMS, RMS)
- 2 High (Portions of NHS & WHS remain)
- 1 Support (DSAC)



Regulation Football Field 150 ft x 300 ft = 45,000 SF

Millard Public Schools

Project Management

Cost Categories Defined

(A) <u>Estimated Construction Cost</u>: An

(B) Estimated Soft Costs: 22%

Anticipated results of bid openings 22% of (A)

- Architectural engineering fees, including contract administration
- Bid document printing and postage (plans and specifications)
- Survey, geotechnical, special testing and inspection fees
- HVAC air and water balancing, HVAC commissioning fees
- Project support costs to direct MPS vendors and sub-contractors
- (C) <u>Construction Cost Contingency</u>: 10% of (A)
- (D) <u>Estimated Total Project Requests</u>: Sum of (A+B+C)

Millard Public Schools

Project Management



Roofing	
Abbott Phase I of II	310,000
Neihardt Phase I of III	575,000
Montclair Phase I of III	445,000
	\$1,330,000

Millard Public Schools

Project Management





Exterior RenovationMorton Cedar Soffits Ph II95,000Rockwell Skylights Ph II115,000

\$210,000

Millard Public Schools

Project Management



Doors-Frames-Hardware

District-wide Exterior

100,000

\$100,000

Millard Public Schools

Project Management



Interior Renovations

DSAC Operable Partitions35,000Holling Heights Flooring150,000\$185,000

Millard Public Schools

Project Management



P.E. and Athletics

KMS Gym Floor Refinish25,000Elementary Basketball Goals Ph I50,000SHS Main Gym Bleachers335,000

\$410,000

Millard Public Schools

Project Management





Electrical

Cather Electrical Switchgear	150,000
Cottonwood Fire Detection	85,000
KMS Fire Detection	300,000
WHS Fire Detection Phase II of II	500,000
	\$1,035,000

Mechanical and HVACCMS Chiller500,000Rohwer/ Wheeler Back-up Boilers112,500\$612,500

Millard Public Schools

Project Management



Special Systems				
Ezra Intercom	75,000			
Morton Intercom	75,000			
	\$150,000			

Millard Public Schools

Project Management



Paving and Concrete			
BMS Dock & Drive Repairs	65,000		
DSAC Parking Phs II of III	125,000		
SHS Dock & Drive Repairs	45,000		
SSC West Service Paving	120,000		
WHS First Fifty Phs II of II	175,000		
	\$530,000		

2019 SUMMER PROJECTS Funding Source: 2013 Bond Budget (all in): \$6.0m per year 2019 - 2020

Location	Project Description	Construction Cost Estimate
Abbott	Re-roofing Phase I	310,000
Cather	Replace Electrical Switchgear	150,000
Cottonwood	Fire Detection System Replacement	85,000
Ezra	Intercom Replacement	75,000
Holling Heights	Flooring Replacements	150,000
Montclair	Re-roofing Phase I	445,000
Morton Morton	Cedar Soffit Replacements Phase II of III Intercom Replacement	95,000 75,000
Neihardt	Re-roofing Phase I	575,000
Rockwell	Skylight Replacement Phase II	115,000
BMS	Paving Replacement Phase II	65,000
CMS	Chiller Replacement	500,000
KMS KMS	Gym Floor Refinishing Fire Detection System Replacement	25,000 300,000
SHS SHS	Bleachers replaced Main Gym and Mezzanine Replace kitchen dock, stairs and drive	335,000 45,000
WHS	Front Entry Improvements Phase II	175,000
WHS	Fire Detection System Replacement Phase II	500,000
DSAC DSAC	Paving Improvements Phase II Replace operable partitions in A-B & B-C	125,000 35,000
SSC	Paving Repairs Phase II	120,000
Multiple Sites Multiple Sites Multiple Sites	Elem Basketball Backstops (height asdjustable) Ph 1 Door and Frame Replacements Back up boiler at Rohwer & Wheeler	50,000 100,000 112,500
	Subtotal Contract Award Estimate Soft Cost Estimate @ 22% Contingency @ 10% Total All-in Estimate	4,562,500 1,003,750 <u>456,250</u> \$6,022,500

Millard Public Schools

Project Management

2019 Summer Project Budget

Estimated Construction Costs4,562,500Estimated Soft Costs (22%)1,003,750Construction Cost Contingency (10%)456,250Total Estimated Project Requests\$6,022,500

All-in Budget Target for 2019 \$6,000,000

Millard Public Schools

Project Management

Historical Funding for Summer Projects

Summer Project Funding 2004 - 2018 All-in (incl contigency & soft costs)

Year	Budgeted	Actual
2004	2,246,500	2,246,500
2005	1,327,274	1,327,274
2006	3,426,145	2,720,221
2007	5,791,696	5,485,020
2008	4,182,414	4,015,854
2009	1,000,000	1,024,009
2010	5,233,920	4,715,541
2011	4,446,000	3,687,259
2012	3,303,040	3,143,249
2013	0	0
2014	7,774,338	7,423,453
2015	3,256,242	2,453,890
2016	3,214,754	2,962,436
2017	6,695,700	5,439,595
2018	6,206,851	5,528,510
Total to-date	58,104,874	52,172,811
Averages	\$3,873,658	\$3,478,187

Millard Public Schools

Project Management

\$195,000

Reserve Projects

(Bid and awarded only if budget allows, as the result of favorable bid results overall)

BMS/RMSLED Gym Lights95,000Multiple SitesMobile Lunch TablesPh I100,000